

KW-IQ SINGLE NFR Various

Description

KCC QBIQ Full Glass, Single Glazed Wall System



Product Summary

IQ Single is a smooth, full-glass wall system designed and developed in accordance with the principles of minimalism. It's a single-glazed system that is unique thanks to highly limited use of frames. The result is a state-of-the-art, almost futuristic appearance. Sleek and minimalistic with seamless transitions to doors and other elements. This glass wall partition system belongs to our latest generation of designs and is intended for today's workplace. Non fire rated

Certification		BIM Assist™	
European Norm	No Harmonised European Norm		
Product Classification	n/a (No Harmonised European Norm)		
EC Certificate of Conformity No.	n/a (No Harmonised European Norm)	BC(A)R Assist™*	
Certifire No.	n/a	Guarantee	2 Years (Conditional)
Declaration of Performance	n/a (No Harmonised European Norm)	Last Reviewed	14/08/2019
Other Test Evidence	n/a	* ROI Only	

For the purpose of continual product development, KCC reserves the right to change specifications without notice.

Please accept all dimensions as approximate. E&OE. © KCC Group 2024.

KW-IQ SINGLE NFR

Various

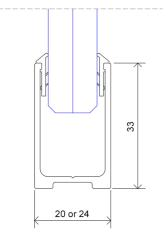
Description

KCC QBIQ Full Glass, Single Glazed Wall System



Features

- Full glass, single glazed wall & door system
- · Minamalist floor and ceiling profiles of 33 mm in height
- Practically seamless with fully transparent 0-joints
- Wide range of colours and finishes are available
- Extensive selection of compatible doors
- · Non fire rated



Floor & Ceiling Track Detail


Technical Characteristics

- Glass Wall thickness: 13mm
- Floor Track: Aluminium profile, 33 mm high and 20mm or 24mm width (dependent on the glass detail) with acoustic tape providing sound-proofing between the track and the floor
- Ceiling Track: Aluminium profile, 33 mm high and 20mm or 24mm width (dependent on the glass detail) with acoustic tape providing sound-proofing between the track and the ceiling
- Glazed wall sections: Up to 3000mm in height, 13mm thick 66.2 glass consisting of 2 x 6mm panes of glass separated by 2 x transparent plastic interlayer PVB films
- Clad wall sections: Up to 1200mm in height as standard, other sizes are available. Sections can include dry wall in plaster, vinyl, melamine or in steel
- Doors: Full glass, 10mm tempered, up to a maximum height of 2700mm (can be increased under special arrangement)
- Doors: Wooden door with high pressure laminate (HPL) or veneer finish
- Door frames: Aluminium block frame with single and / or double rubber seal
- Section joins: 0-joint
- Profile metallic finishes: Alu chrome, RAL9006 (white aluminium)
- Profile colours: Powder coated in any RAL colour and with a gloss level of 30% or 70%
- Acoustic STC rating: From Rw=36dB(1) till Rw=42dB(1)

(1)=subject to final design and site conditions

KW-IQ SINGLE NFR Various





Qbiq Projects

• Single glass wall with full glass door



Qbiq Projects

IQ Single in an office environment



Qbiq Projects

TBWA's offices in Amsterdam







Qbiq Projects

• IQ-Single, t-connection of single glass partition walls with two doors



Qbiq Projects

Single glass wall in profiles finished in alugold



Qbiq Projects

• Blue light behind IQ-Single glass wall

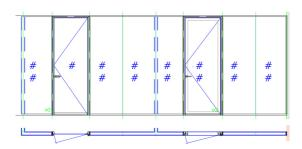
KW-IQ SINGLE NFR

Various

Description

KCC QBIQ Full Glass, Single Glazed Wall System





Typical Arrangement

Specification Text

GLAZED WALL SPECIFICATION

- Manufacturer: KCC Group / Qbiq B.V.
 Product reference: KW-IQ SINGLE NFR
- · Type: KCC QBIQ Full Glass, Single Glazed Wall System
- · Fire: None Fire Rated
- TRACK
- · Thickness: 77, 100 or 125 mm [SPECIFY]
- \cdot Floor & Ceiling: Floor Aluminium profile, 33 mm high and 20mm or 24mm width (dependent on the glass detail) with acoustic tape providing sound-proofing between the track and the floor / ceiling
- GLAZED WALL SECTIONS
- · Glazed wall sections: Up to 3000mm in height, double glazed, 66.A2 (with a transparent plastic interlayer PVB, for enhanced acoustic performance) or 66.2 glass (without PVB) Section joins: 0-joint
- CLAD WALL SECTIONS
- · Up to 1200mm in height as standard, other sizes are available. Sections can include dry wall in plaster, vinyl, melamine or in steel
- DOORS & FRAMES
- \cdot Full glass, 10mm tempered, up to a maximum height of 2700mm
- · Wooden door with high pressure laminate (HPL) or veneer finish
- · Frames: Aluminium block frame with single and / or double rubber seal
- FINISHES
- · Profile metallic finishes: Alu chrome, RAL9006 (white aluminium)
- \cdot Profile colours: Powder coated in any RAL colour and with a gloss level of 30% or 70%
- ACOUSTIC, RW
- · From Rw=36dB to Rw=42dB*
- *Dependent upon the final design